### Safe Mobility at Any Age

**December 10, 2003** 

Special Events Forum Edward J. Bloustein School of Planning and Public Policy New Brunswick, New Jersey



# Safe Mobility at Any Age The New Jersey Context

**December 10, 2003** 

Special Events Forum Edward J. Bloustein School of Planning and Public Policy New Brunswick, New Jersey



### Quick Facts: Transportation and Travel in New Jersey

- 8.4 million residents (2000, Census)
  - 1,122 persons/sq. mile
- 5.9 million licensed drivers (2003, NJMVC)
- 68 billion vehicle miles traveled (2002, NJDOT)
  - 36,000 miles of roadway
- 222 million public transit trips (2002, NJDOT)
- 320,000 crashes on NJ roads (2002, NJDOT)
  - 83,000 crashes involving injuries
  - 730 crashes involving fatalities



### Safe Mobility: Policy Responses

- Safe mobility for everyone
- Safe mobility for young drivers
- Safe mobility for older drivers



#### Safe Mobility: Everyone

- Improve motor vehicle safety
  - Advancements in vehicle design and construction
- Enact and enforce stricter DUI penalties
- Enact laws intended to protect driver/passenger safety
  - Mandatory use of seat belts
  - Mandatory use of child safety seats



#### **Safe Mobility: Young Drivers**

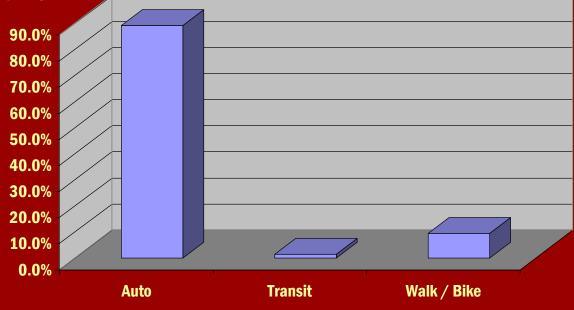
• Enact "graduated driver's license" programs

- In New Jersey:
  - Stage 1: Student Permit
  - Stage 2: Provisional License
  - Stage 3: Basic License



### **Safe Mobility: Older Drivers**

- Things to consider:
  - Seniors are living longer, more active lives
  - Travel mode of choice for most seniors is the private automobile



Source: John Pucher and John Renne, "Socioeconomics of Urban Travel: Evidence from the 2001 NHTS," Transportation Quarterly, 57 (c) (2003)

#### Safe Mobility: Older Drivers

New Jersey's senior population (age 65 & over) is growing

			Absolute	%
Age Cohort	<u>2000</u>	<u>2020</u>	<u>Change</u>	<u>Change</u>
65-74	574,669	882,600	307,931	54%
75-84	402,508	450,800	48,292	12%
85 & older	135,999	213,600	77,601	57%
All Seniors	1,113,176	1,547,000	433,824	39%

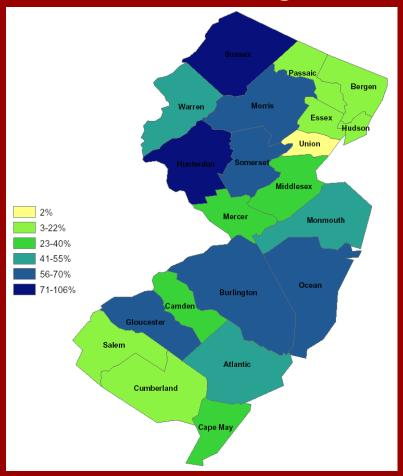
Source: US Census Bureau, NJ Dept. of Labor



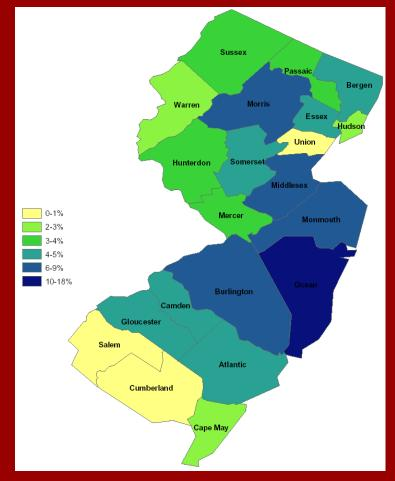
#### **Safe Mobility: Older Drivers**

 New Jersey's senior population is growing in places where there are fewer travel options

#### **Fastest Growing**



#### **Growth Share**



## Safe Mobility at Any Age

#### What's Next?

**Alan M. Voorhees Transportation Center** 

THE STATE UNIVERSITY OF NEW JERSEY